cut to size angular plants



When competitiveness means expanding production

12.202

Made In Biesse

The market demands

a change in manufacturing processes, enabling companies to **accept the largest possible number of orders.** This is coupled with the need to maintain high quality standards whilst offering product customisation with **quick and defined delivery times**, as well as responding to the needs of highly automated enterprises.

Biesse meets these requirements

with technological solutions that highlight and support technical expertise as well as process and material knowledge. **SELCO WNA 6** is a range of cutting systems offering two fully independent cutting lines with automated loading that respond to the requirements of the furniture and semi-finished product industries. **Selco WNA 6** is an innovative solution that is ideally suited to small and mediumsized companies who want to automate their production processes.

- ▶ High cutting quality.
- ► Top-quality finished product.
- Excellent precision when machining large panels.
- ▶ Quick set-up times.
- Maximum productivity on any pattern.
- Total integration with automated line systems.

Reduced working dimensions and maximum performance



BIESSE

.....


INDIS





Optimal cutting quality

Solid base structure which ensures perfect stability, maximum quality and long term reliability of machining operations.



Excellent product quality, thanks to the air-cushioned working surface, which protects delicate materials. In addition, this characteristic ensures the surface next to the blade is always kept clean.

The optimal balancing and weight distribution on the two guides guarantees the total absence of vibrations and perfectly straight cutting action.





The anti-slide device controls the position and the number of revolutions of the blade, intervening to adjust the advance speed. **Maximum cutting quality, a longer blade lifespan, and reduced maintenance costs.**



Motorised vertical movement of the blade ensures fast and **precise cutting height adjustment.**

Top-quality finished product



The double presser, with a double, independent structure, enables the application of consistent, controlled pressure to the stack of panels to be cut, thanks to the continuous gripper action, which also creates an actual sealed chamber for trim cuts and an efficient vacuum for the removal of dust.



Air-cushioned working surface to handle delicate materials. In addition, this characteristic ensures the surface next to the blade is kept constantly clean.




Cutting line closure system, to prevent longitudinal trim cuts from falling into the machine and fouling the blade path.

Longitudinal double-edge trims are disposed of by means of a dedicated and fully automated trapdoor with independent rollers.

Machining operation precision

The sturdy pushing carriage positions the panels quickly and accurately, thanks to its brushless motor. The slide surface below the pushing device is fitted with independent rollers to avoid marking delicate surfaced panels.





Powerful front aligners align the book of panels against the pushing device collets.

Side alignment stop integrated in the transversal blade carriage. Its features enable the perfect alignment of even the thinnest and/or most flexible panels, reducing cycle time to a minimum



A solution to any requirement






Thin panels can be loaded from the lifting table, using independent floating pushing points that are electronically controlled. A specific logic together with the front pop-up stops prevent the risk of mis-feeding (by means of attrition) those panels that don't belong to the book being fed.

Quick set-up times

Patented systems for quick and easy regulation.



The **"Quick change"** system is the quickest, most ergonomic and safest device for changing blades without using tools.



Fast, accurate setting of the scoring and main blades, using the Digiset system.



Automatic scoring blade alignment. The patented system automatically aligns the scoring blade in seconds. Supports the reduction of set-up times, test cutting and errors, increasing efficiency and reducing sharpening costs.

Maximum productive efficiency


Routing unit on the rip frame for automatic execution of third phase cuts. It avoids manual operator intervention increasing the overall plant productivity.





 \swarrow

The two cutting stations can execute cutting patterns completely independently, thanks to the presence of an intermediate zone that can accommodate a whole panel. Both areas are fully covered in independent rollers to preserve the panels' surface.




Simultaneous multiple action

System for performing simultaneous transverse cuts due to the two fully independent pushing devices and two completely independent motorless grippers. This mechanism changes distance between the two pushing devices and therefore their working field. This enables the processing of panels up to 4500 x 2200 mm.

MULTIPUSHER

Significant reduction of processing times thanks to the possibility of combining the grippers with any type of cutting patterns in a single cycle. A perfect combination of Biesse optimisation and Italian genius.

BIESSE



Maximum productivity on any pattern

Multipusher 2.2








Device for simultaneous execution of staggered cross cuts, made with two completely separate pushers. Each pusher can choose to select one idle slave gripper (not powered) completely independently, based on the strips width to be cut.


Based on the cutting patterns, the gripper on rollers can connect with two pushing devices.

Differentiated cross-cut, also for narrow strips.

Multipusher 2.4

Differentiated cross-cut, also for narrow strips.







Device for simultaneous execution of staggered cross cuts, made with two completely separate pushers. Each pusher can choose to select two idle slave grippers (not powered) completely independently, based on the strips width to be cut. This unique solution allows to modulate the width of the two pushers and their working area.

Based on the cutting patterns, the two grippers on rollers can connect with two pushing devices, both individually or together.

Differentiated cross-cut, also for narrow strips.

Reduced panel loading and downloading times

Special solutions for handling stacks and feeding and unloading panels available upon request.



Infeed conveyors with free-running or powered rollers allow the loading and side or rear unloading of panel stacks.

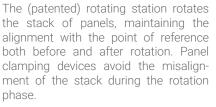


Double-level infeed conveyor. Thanks to the reduced footprint, which utilises height, the double-level infeed conveyor enables the optimisation of space and is perfectly suited to production sites that cannot accommodate two conveyors side by side.

The lift table consists of a strong frame which is equipped with a special structure to load the pack of panels directly by forklift.



Loading and uploading optimised for large volumes.



 \checkmark


Front aligners to align the boards in the width directly on the turn station unit.

Panel clamping devices avoid the misalignment of the stack during the rotation phase

Wide range of configuration options to facilitate panel unloading.









Competitive customisation

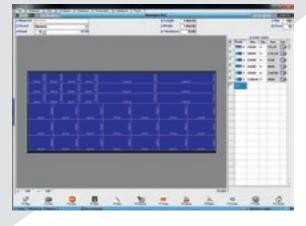
Biesse Systems is a team of highly trained engineers for large scale production processes. Biesse Systems offers integrated cells and systems which are capable of maximising customer competitiveness by combining mass production techniques with a high degree of customisation to meet customers' exact requirements.

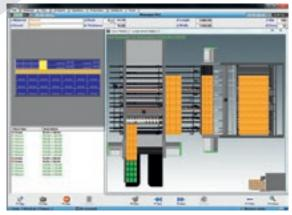
PRODUCTION LINES

Made-to-measure turnkey factories, plus the integration of Biesse Group solutions with complementary software and machinery with over 1000 systems installed worldwide. A perfect combination of Biesse Group experience and Italian genius.

Ease of use and practicality

The numerical control guarantees the fully automated management of the execution of cutting patterns, and optimises all movements relative to controlled axes (i.e. pusher and saw carriage, pressure beam, blade height). It ensures the blade protrudes from the book to the correct height during sectioning, and calculates the most suitable cutting speed on the basis of the book height and trim cut width. It helps ensure the best cutting quality at all times.





Easy cutting pattern programming.

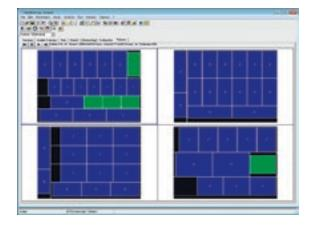
Graphic simulation in real time, with messages and information for the operator.



An effective diagnosis and troubleshooting program provides complete information (photos and text) to ensure that any problems are quickly resolved.



Advance statistics management which allows the processing of machine productivity and operation data.







OptiPlanning.

Software to optimise cutting patterns and maximise efficiency for both material costs and cutting times.



Smart Stacking.

Software that enables managing the unloading of stacks, helping the operator, also in a graphic way, to sort individual sectioned stacks when they exit the transversal beam saw.





Labelling

A special software creates individual labels and prints them in real time, on the machine. The information available can also be printed in bar code form.

Can be fully integrated with automated line systems

Biesse can provide bespoke solutions which are tailored to meet your specific productivity, automation and space requirements.

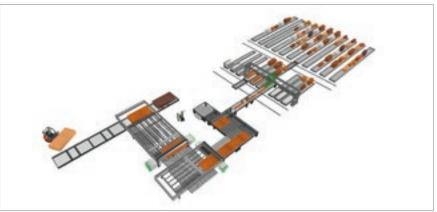


Winstore Automated solution for cutting cells loading.

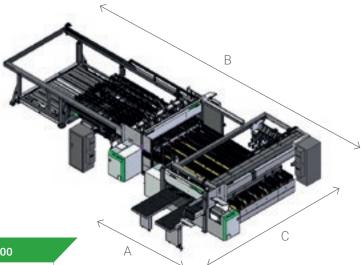


Lifter Bridge unloader for cutting cells.





Selco WNA 6 Technical specifications



WNA 630 - 650

	3200 X 2200	4500 X 2200	
А	4720	4720	
В	10900	10900	
С	7920	9250	

WNAR 630 - 650

	3200 X 2200	4500 X 2200
А	4720	4720
В	13900	15400
С	7920	9250

		610	630	650
Maximum base protrusion	mm	95	108	123
Main blade motor	kW/Hz	15 - 17,3 / 50 - 60	18,5 - 21,3 / 50 - 60	18,5 - 21,3 / 50 - 60
Engraver blade motor	kW/Hz	2,2 - 2,6 / 50 - 60		
Blade carriage transfer		brushless		
Blade carriage speed	m/min	1 - 140		
Pushing device transfer		brushless		
Longitudinal pushing device speed	m/min	90		
Transversal pushing device speed	m/min	135		

The technical specifications and drawings are non-binding. Some photos may show machines equipped with optional features. Biesse Spa reserves the right to carry out modifications without prior notice.

A-weighted surface sound pressure level (LpfA) during machining for operator workstation on vane-pump machine Lpa=83dB(A) Lwa=106dB(A) A-weighted sound-pressure level (LpA) for operator workstation and sound power level (LwA) during machining on cam-pump machine Lwa=83dB(A) Lwa=106dB(A) K measurement uncertainty dB(A) 4 The measurement was carried out in compliance with UNI EN 848-3:2007, UNI EN ISO 3746: 2009 (sound power) and UNI EN ISO 11202: 2009 (sound pressure levels at workstation) during panel machining. The noise levels shown are emission levels and do not necessarily correspond to safe operation levels. Despite the fact that there is a relationship between emission and exposure levels, this may not be used in a reliable manner to establish whether further measures need to be taken. The factors determining the exposure level for the workforce include length of exposure, work environment characteristics, other sources of dust and noise, etc. i.e. the number of other adjoining machines and processes. At any rate, the above information will enable the operator to better evaluate dangers and risks.

Service & Parts

Direct, seamless co-ordination of service requests between Service and Parts. Support for Key Customers by dedicated Biesse personnel, either in-house and/or at the customer's site.

Biesse Service

- ▶ Machine and system installation and commissioning.
- Training centre dedicated to Biesse Field engineers, subsidiary and dealer personnel; client training directly at client's site.
- ▶ Overhaul, upgrade, repair and maintenance.
- ▶ Remote troubleshooting and diagnostics.
- ▶ Software upgrade.



The Biesse Group promotes, nurtures and develops close and constructive relationships with customers in order to better understand their needs and improve its products and after-sales service through two dedicated areas: Biesse Service and Biesse Parts.

With its global network and highly specialised team, it offers technical service and machine/component spares anywhere in the world on-site and 24/7 on-line.





Biesse Parts

- Original Biesse spares and spare kits customised for different machine models.
- ▶ Spare part identification support.
- Offices of DHL, UPS and GLS logistics partners located within the Biesse spare part warehouse, with multiple daily pick-ups.
- Order fulfilment time optimised thanks to a global distribution network with de-localised, automated warehouses.



Made With Biesse

Biesse technology accompanies the growth of Stechert

"On these chairs sits the world" is the motto of the Stechert Group that can effectively be taken literally. What began 60 years ago as a small manufacturing company for pram mouldings, furniture doors and door locks is today one of the largest international suppliers of contract and office chairs, as well as tubular steel furniture. Moreover, since 2011 the company has a partnership with WRK GmbH, an international specialist in podiums, conference room and grandstand seating, associated with Stechert via the joint commercial company STW. For Stechert management, however, the excellent results obtained are no excuse for resting on their laurels. On the contrary, the company is investing heavily in the Trautskirchen site to make its production even more efficient and profitable. In the search for a new machinery partner, the company's management chose the Italian manufacturer Biesse. "For the project we chose machines that already had certain options and were predisposed for automation", said Roland Palm, Biesse Area Manager. An efficient production cycle was created in which workers are able to perform at their best after only a short training period.

At the start of the production line is the beam saw "WNT 710" with one cutting line. "Because", explained skilled cabinet maker Martin Rauscher, "we want to be able to work panels of up to 5.90 metres in order to reduce waste as much as possible." Normal rectangular panels for tables or wall panels are taken directly to the "Stream" edgebander with "AirForceSystem" technology. The Biesse edgebander has a group that activates the laminated edging material no longer via a laser beam but using hot air to obtain the so-called "zero gap". "The guality is just as good as the laser

system, if not even better: with a connection power of 7.5 kW, the cost per square metre is much lower", underlined the Biesse Area Manager.

"We want to be ready for when we mould the frame ourselves and we must therefore calibrate the panels" said Martin Rauscher, "The same is true of course for solid wood and multiplex panels, which require grinding before being painted in an external company. For both types of work a Biesse "S1" sander is used. In order to meet the needs of the future, in the Trautskirchen plant there are also two Biesse numerically controlled machining centres: a "Rover C 965 Edge" and a "Rover A 1332 R", which are perfectly complementary.

The Stechert Group also intends to strengthen sales of innovative solutions for interior fittings, with complete systems for walls, ceilings, floors and mezzanines. For panel sectioning, the Group has purchased a "Sektor 470". For other geometry, groove and spring machining as well as boring and surface milling, there are two Biesse machining centres, an "Arrow" for nesting applications, a "Rover B 440" and more recently a 5-axis machine, the "Rover C 940 R" machining centre in order to be able to produce, in particular, wall and ceiling panels machined in 3 dimensions.

Source: HK 2/2014



http://www.stechert.de

Biesse Group

1 industrial group, 4 divisions and 9 production sites.

€ 14 million p/a in R&D and 200 patents registered.

37 branches and 300 agents/selected dealers.

Customers in 120 countries (manufacturers of furniture, design items and door/window frames, producers of elements for the building, nautical and aerospace industries).

3,800 employees throughout the world.

Biesse Group is a multinational leader in the technology for processing wood, glass, stone, plastic and metal.

Founded in Pesaro in 1969, by Giancarlo Selci, Exchange since June 2001.

BIESSEGROUP

In /

How /

Where /

With /

We /

BIESSE / **BINTERMAC** / **BIAMUT** / MECHATRONICS

L5808L0152 april 2017

biesse.com